# Wire Fraud Protection through CertifID

















## **Input Data**

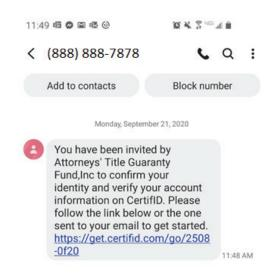
Visit wire.atgf.com and securely input or upload wire instructions. (ATG file number required.) CertifID will contact you, the seller, by text or email to verify your identity and wire instructions.



### **Authenticate Wire Instructions**

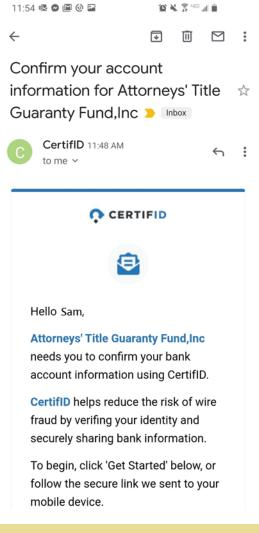
You will receive a text or email from CertifID. Follow the link to validate your device and identity.

Sample authentication message received via text:



Sample authentication message received via email:

11:54 🕸 🛭 🖾 🔞 🝱



Attorneys' Title Guaranty Fund, Inc.

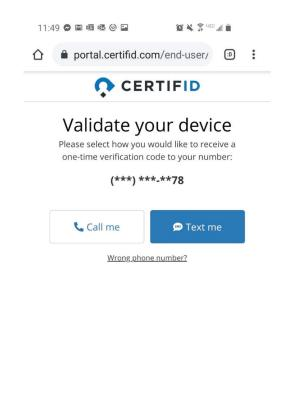
800.252.0402



Select Get started.



**2.** Validate your device by selecting if you would like to receive a verification code by phone call or text

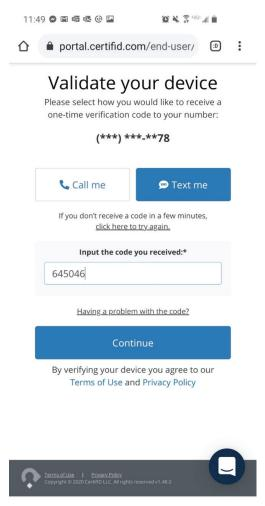


Sample verification code received via text:

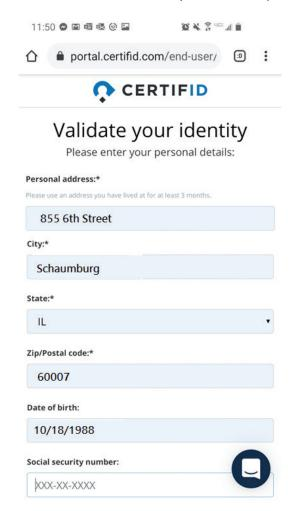




**3.** Enter the verification code in the CertifID Portal and select Continue.



Enter your personal details to validate your identity.(Date of Birth and Social Security Number are optional.)



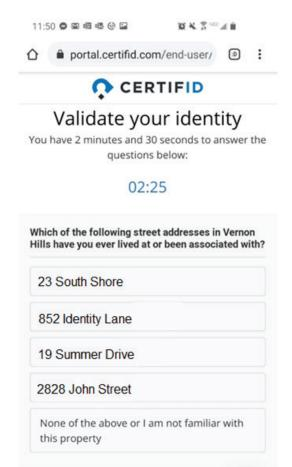




#### **Validate Your Identity and Authorize Wire Transfer**

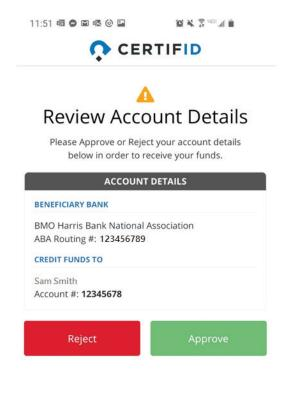
Certify wire instructions and authorize ATG to transfer funds.

 Validate your identity by answering a few knowledge-based questions.



**2.** Review the account details and, if correct, select **Approve** to receive your funds.

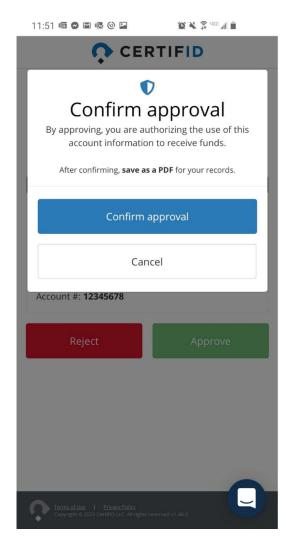
If the details are incorrect, select **Reject**. A new validation will be created by ATG/CertifID with the corrected information.



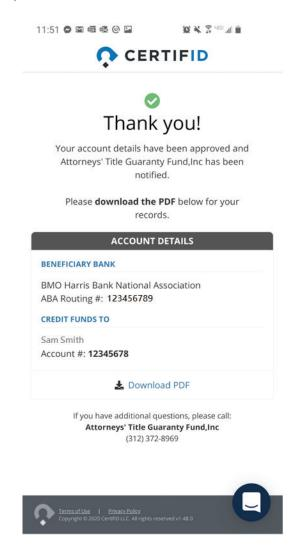




**3.** Confirm approval to authorize the use of the account you selected.



**4.** You will receive a confirmation that your account details have been approved. Download the PDF for your records.





#### **Additional Resources**

For additional resources and FAQs, visit https://help.certifid.com/en/. Thank you, we appreciate your business!

800.252.0402